

"Standard" Drying Loader

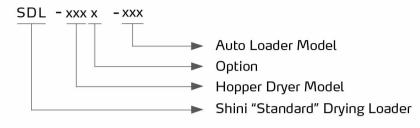
SDL-100-700G



Refer carefully to the manual before operation.



Coding Principle



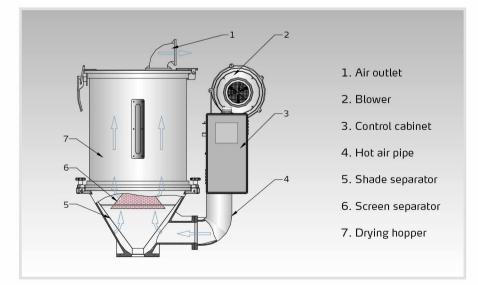


SDL-200 -810G

Features

- Integrate material drying and conveying function into portable unit .
- All material contact surfaces are made of stainless steel to eliminate material contamination.
- Single tube suction box is standard accessory.
- All Series are equipped with standard base.
- Overheat tripping can automatically cut off power when drying temperature exceeds set deviation value.
- Adopts heat-insulated blower for better blower lifespan.
- All models adopt microcomputer control and RS485 communication port .

Working Principle

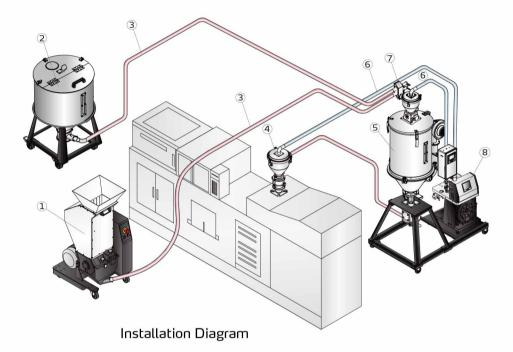


SDL Series

Application

SDL "Standard" Drying Loader integrates drying and conveying, which can move freely to meet practical production conveniently. It is suitable for drying most un-hygroscopic plastics, such as PS, PP, ABS, etc., so as to achieve materials auto feeding and save labor costs.

- 1. Low-speed granulator
- 2. Material storage tank
- 3. Material pipe
- 4. Photosensor hopper receiver SVH
- 5. Hopper dryer
- 6. Vacuum pipe
- 7. Proportional valve
- 8. Main vacuum unit



Outline Drawings



Options

- For models with hopper polished inside, add "P" at the end of the mode code.
- The high temp. model can reach the max. temp. of 180°C, and add "H" at the end of the model code.



Specifications

Model	Dryer model	Loader model	Hopper receiver model	Conveying capacity (kg/hr)	Receiver capacity(L)	Dimension(mm) H × W × D	Weight (kg)
SDL-25-700G	SHD-25E	SAL-700G	1×SVH-6L	300	6	1742×1079×708	95
SDL-25-810G	SHD-25E	SAL-810G					
SDL-25-910G	SHD-25E	SAL-910G	1 × SVH-6L 1 × SMH-6L	450	2 × 6		
SDL-50-700G	SHD-50E	SAL-700G	1 × SVH-6L	300	6	1865×1079×708	110
SDL-50-810G	SHD-50E	SAL-810G					
SDL-50-910G	SHD-50E	SAL-910G	1 × SVH-6L 1 × SMH-6L	450	2 × 6		
SDL-75-700G	SHD-75E	SAL-700G	1×SVH-6L	300	6	2065×1079×708	115
SDL-75-810G	SHD-75E	SAL-810G					
SDL-75-910G	SHD-75E	SAL-910G	1 × SVH-6L 1 × SMH-6L	450	2 × 6		
SDL-100-700G	SHD-100E	SAL-700G	1×SVH-6L	300	6	2074×1079×708	115
SDL-100-810G	SHD-100E	SAL-810G					
SDL-100-910G	SHD-100E	SAL-910G	1 × SVH-6L 1 × SMH-6L	450	2 × 6		
SDL-150-700G	SHD-150E	SAL-700G	1×SVH-6L	300	6	2394×1079×708	160
SDL-150-810G	SHD-150E	SAL-810G					
SDL-150-910G	SHD-150E	SAL-910G	1 × SVH-6L 1 × SMH-6L	450	2 × 6		
SDL-200-810G	SHD-200E	SAL-810G	1×SVH-6L	300	6	- 2536×1140×840	210
SDL-200-910G	SHD-200E	SAL-910G	1 × SVH-6L 1 × SMH-6L	450	2 × 6		
SDL-300-810G	SHD-300E	SAL-810G	1×SVH-6L	300	6	- 2956×1140×840	220
SDL-300-910G	SHD-300E	SAL-910G	1 × SVH-6L 1 × SMH-6L	450	2 × 6		
SDL-400-820G	SHD-400E	SAL-820G	1×SVH-12L	400	12	- 2635×1240×1020	285
SDL-400-920G	SHD-400E	SAL-920G	1 × SVH-12L 1 × SMH-12L	700	2×12		

We reseve the right to change specifications without prior notice.

Shini Group

Addr: No. 23, Minhe St., Shulin Dist., New Taipei, Taiwan

Tel: +886 2 2680 9119

Fax: +886 2 2680 9229

Email: shini@shini.com

Factories:

- Taiwan
- Dongguan
- Pinghu
- Ningbo
- Chongqing
- Pune